

TSSA SAFETY DASHBOARD FISCAL YEAR 2021

May 1, 2020 - April 30, 2021

TSSA IS ONTARIO'S PUBLIC SAFETY REGULATOR FOR:







BOILERS AND PRESSURE VESSELS



FUELS



OPERATING ENGINEERS



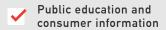
SKI LIFTS



ESCALATORS




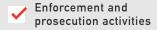
CORE SERVICES







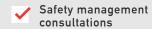














89.2%

BY TSSA ARE CONSIDERED

LOW RISK

(Weighted Average - Excludes Boilers and Pressure Vessels)

PERMANENT INJURIES

ELEVATORS	4
FUELS	3
ESCALATORS	3
SKI LIFTS	2
AMUSEMENT RIDES	1
BOILERS AND PRESSURE VESSELS	0
OPERATING PLANTS	0

FATALITIES

3
FUELS
FATALITIES

AMUSEMENT RIDES FATALITY

O NT FATALITIES In all oth

PERCENTAGE OF DEVICES AND SITES CONSIDERED LOW RISK*



98.4%

AMUSEMENT RIDES

ELEVATORS



90.2%



ESCALATORS SK

SKI LIFTS

OPERATING PLANTS

PROPANE FACILITIES

LIQUID FUELS FACILITIES

*Red indicates the percentage of high risk devices and sites.

INCIDENTS AND NEAR MISSES**

2,839 FUELS

558 ELEVATORS

385 ESCALATORS

2 139 BOILERS AND PRESSURE VESSELS

98 AMUSEMENT RIDES

33 SKI LIFTS

O OPERATING PLANTS

**A near-miss is an incident without any property damage or injury.

TOP AREAS OF RISK IN 2021:

- Elevator Risks in Hospitals
- Elevator Risks in Retirement and Long-Term Care Homes
- Elevator Risks in Condominiums
- Fuel Risks in Retirement and Long-Term Care Homes
- Fuel Risks in Private Dwellings
- Fuel Risks in Business Units



